

Pump it, Don't Dump it!®

MODEL: 900 Portable Pump-Out Cart





The 900 series cart features Keco's 1.5 HP peristaltic pump. The pump itself comes with stainless steel frame, leak detection shutdown, 3 year warranty and 13 GPM flow rate.

OVERVIEW

Keco's portable 900 series is built with the customer in mind. Assembled using all stainless steel hardware and a heavy duty marine grade aluminum frame, the 900 series is built to last. 9" stainless steel locking swivel casters and 18" pneumatic tires allow the 900 series to effortlessly move throughout your facility. The 900 series is a great way to offer boaters a quick and clean pumpout, without the hassle of expensive plumbing. Keco's 900 series has a tank overfill protector that automatically shuts the pump off when the tank is full, preventing messy mistakes.

Keco's 900 series is equipped with a solid state UL-Listed control panel which allows users to fill and empty the onboard tank by simply flipping a switch. This intuitive design eliminates the complication of diversion valves and separate discharge hoses.

FEATURES

- 8" Stainless Steel swivel casters with non-metallic bearing & brake
- Optional Honda 3.0 HP 4 stroke engine with low oil shutoff
- Optional Trailer Hitch (unit not approved for highway usage)
- T-6 Aluminum portable cart, axle, hose rack and push/pull handle.
- PVC components Schedule 40/80

SPECS

- Dimensions (LxWxH): 54" x 38" x 48" W/ Hose Rack 44" x 38" x 48" W / Out Hose Rack
- Weight: 210 lbs Empty / 545 lbs Full



Solid State Controller



Overfill Protection



Heavy Duty Hose Rack



18" Non-Metalic Wheels



Pump it, Don't Dump it!®

MODEL: 900 Portable Pump-Out Cart







Optional Trailer Hitch



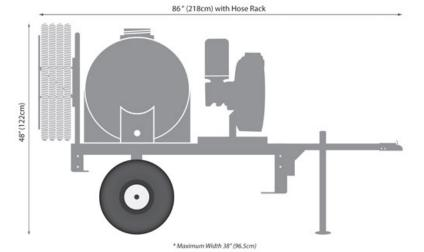
Offload Hydrant's Available

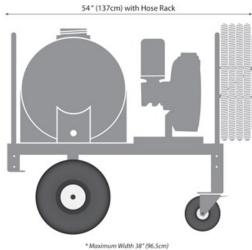






Suction Hose & Accessories






MODEL	CAPACITY (Max)	POWER DRIVE	TRAILER HITCH AVAILABLE
909-E	35 Gal / 130 L	1.5 HP 110/240 1PH 50/60 Hz	✓ YES
909-G *	35 Gal / 130 L	3 / 3.5 HP Gasoline Engine 4 Stroke Honda/Briggs & Stratton	✓ YES
910-E	55 Gal / 210 L	1.5 HP 110/240 1PH 50/60 Hz	✓ YES
910-G *	55 Gal / 210 L	3 / 3.5 HP Gasoline Engine 4 Stroke Honda/Briggs & Stratton	✓ YES

^{*} Gas Driven Pumps cannot be run in reverse and require additional valving





NOTES:

PRE909 - 35 Gallon Capacity PRE910 - 55 Gallon Capacity

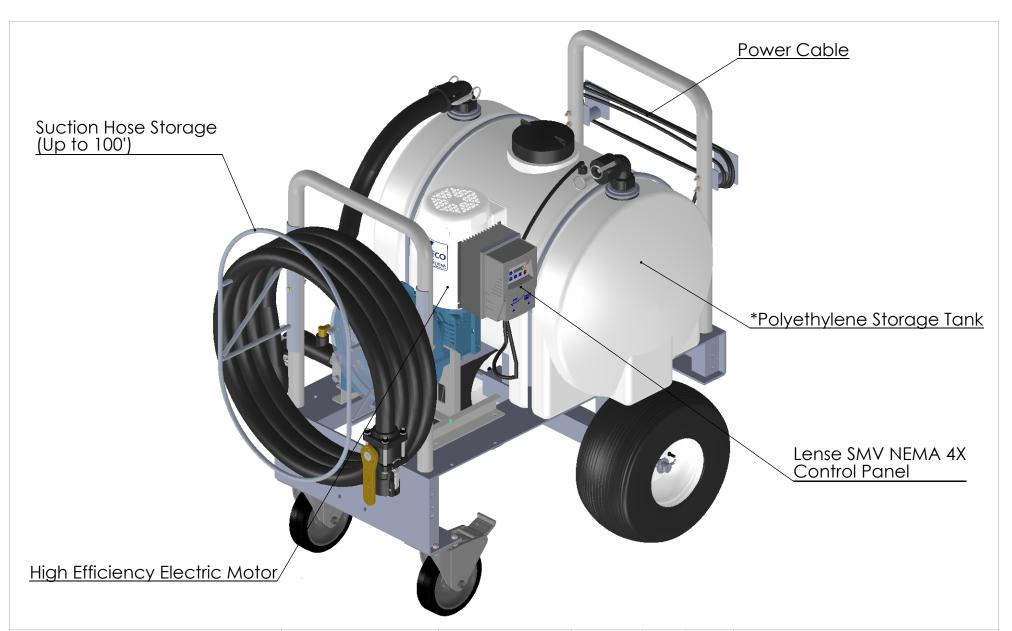
E - Electric Models G - Gasoline Models

PROPRIETARY AND CONFIDENTIAL

THE INFORMATION CONTAINED IN THIS DRAWING IS THE SOLE PROPERTY OF KECO PUMP AND EQUIPMENT. ANY REPRODUCTION IN PART OR AS A WHOLE WITHOUT THE WRITTEN PERMISSION OF KECO PUMP AND EQUIPMENT IS MATERIA PROHIBITED.

UNLESS OTHERWISE SPECIFIED:			PREVIOUS	CURR	
TOLERANCES:		REVISION #	1.0	1.0	
X.X X.XX	+/- 0.200 +/- 0.063	DATE: 9/29/2015			
X.XXX WELDING HOLE SIZING MACHINED SURF	+/- 0.032 +/- 0.125 + 0.063	COMMENTS:			
/ATERIAI					

	DRAWN	Al	WS	KECO PUMP AND EQUIPMEN		
Ī	REVISION #	PREVIOUS	CURRENT	KLCO I OMI AI	ID LOUI MILINI	
		1.0	1.0	WWW.PUMPA	HEAD.COM	
DATE: 9/29/2015			PART NUMBER - TITLE			
COMMENTS:			PRE909_PRE910-E - 900 Series Portable Pump-Out Cart S26			
			DIMENSION: INCHES / [MM]			
			SCALE: 1:10 SHEET 1 OF 7			



NOTES:

*STORAGE TANKS AVAILABLE IN 35 GALLON (133 Liters) 55 GALLON (208 Liters)


PROPRIETARY AND CONFIDENTIAL

THE INFORMATION CONTAINED IN THIS DRAWING IS THE SOLE PROPERTY OF KECO PUMP AND EQUIPMENT. ANY REPRODUCTION IN PART OR AS A WHOLE WITHOUT THE WRITTEN PERMISSION OF KECO PUMP AND EQUIPMENT IS MATERIAL PROHIBITED.

	UNLESS OTHER	WISE SPECIFIED
,	TOLERANCES:	
	X.X	+/- 0.200
	X.XX	+/- 0.063
,	X XXX	+/- 0.032

+/- 0.125 WELDING HOLE SIZING + 0.063 MACHINED SURFACE +/- 0.032

٦.	DRAWN	AWS		KECO PUMP AND EQUIPMENT			
D:	REVISION #	PREVIOUS 1.0	CURRENT 1.0		MPAHEAD.COM		
)	DATE: 9/29/2015 PART NUMBER - TITLE						
		PRE909_PRE910-E - 900 Series F Pump-Out Cart S26	² ortable				
2		DIMENSION: INCHES / [MM]					
				SCALE: 1:10	SHEET 2 OF 7		



*ANODIZED FINISH OPTION FOR ADDED SALT WATER PROTECTION

THE INFORMATION CONTAINED IN THIS DRAWING IS THE SOLE PROPERTY OF KECO PUMP AND EQUIPMENT. ANY REPRODUCTION IN PART OR AS A WHOLE WITHOUT THE WRITTEN PERMISSION OF KECO PUMP AND EQUIPMENT IS MATERIAL PROHIBITED.

	UNLESS OTHERW	ISE SPECIFIED
)	TOLERANCES:	+/- 0.200
D	X.XX X XXX	+/- 0.063

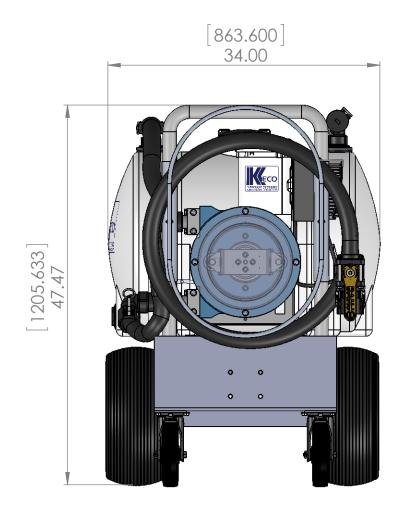
WELDING HOLE SIZING MACHINED SURFACE +/- 0.032

COMMENTS: +/-0.125 + 0.063

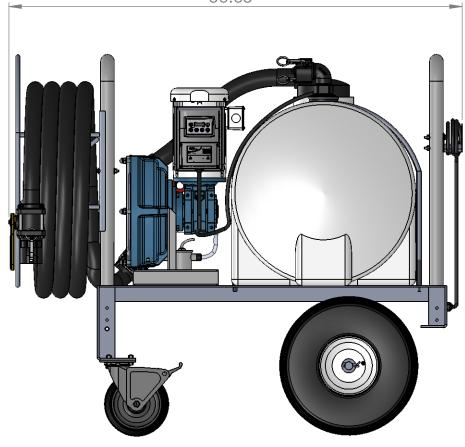
DRAWN	AWS		KECO PUMP AND EQUIPME		
REVISION #	PREVIOUS	CURRENT	RECOTOMI AND EQUITMEN		
	1.0	1.0	WWW.PUMPAHEAD.COM		
DATE: 9/29/2015			PART NUMBER - TITLE		

PRE909_PRE910-E - 900 Series Portable Pump-Out Cart S26

DIMENSION: INCHES / [MM] SCALE: 1:10 SHEET 3 OF 7



[1438.906] 56.65



NOTES:	PROPRIETARY AND CONFIDENTIAL THE INFORMATION CONTAINED IN THIS DRAWING IS THE SOLE PROPERTY OF KECO PUMP AND EQUIPMENT. ANY REPRODUCTION IN PART OR AS A WHOLE WITHOUT THE WRITTEN PERMISSION OF KECO PUMP AND EQUIPMENT IS	UNLESS OTHERWISE SPECIFIED: TOLERANCES:	DRAWN REVISION #	PREVIOUS CURRENT 1.0 1.0	KECO PUMP AND EQUIPMENT WWW.PUMPAHEAD.COM
		X.X +/- 0.200 X.XX +/- 0.063 X.XXX +/- 0.032 WELDING +/- 0.125	DATE: 9/29/2	2015	PART NUMBER - TITLE
			COMMENTS:	PRE909_PRE910-E - 900 Series Portable Pump-Out Cart S26	
		MATERIAL			DIMENSION: INCHES / [MM]
	PROHIBITED.				SCALE: 1:12 SHEET 4 OF 7



