



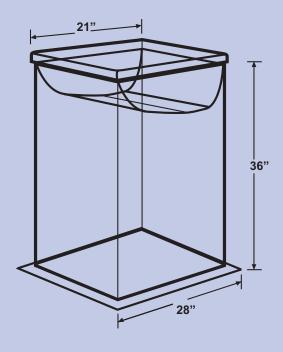
DUMP STATION

300 SERIES



Keco's 300 Series (also known as the "Kleen-A-Pottee") allows clients using portable toilets a clean and convenient receptacle to empty and clean their tank. There's nothing handier then a portable toilet when you need it and nothing worse than having to empty and clean it. Keco's "Kleen-A-Pottee" is a beneficial addition to any facility, offering services to a variety of clients with portable toilets. Reinforced fiberglass will insure that the 300 series is built to last. It's smooth interior design will prevents the trapping of solids and insure a complete drainage of waste. If your clients need a place to dump their waste, Keco's "Kleen-A-Pottee" is the place.

UNDER THE COVER



Keco offers four models of the 300 Series to best adapt to your facility. The Model 300G is a gravity drained unit that will discharge contents down into a sewer/septic system. **Keco's** Model 300P is plumbed with a quick connect for use with a **Keco** diaphragm pump. The Model 300D is equipped with a high powered ejector pump. This model comes standard with a level sensory system that automatically activates the ejector pump when the ejector tank is full. **Keco's** Model 300V is designed specifically for central vacuum systems. The 300V is plumbed with an electric ball valve and discharges contents using the central vacuum system.



KLEEN-A-POTEE



Keco has redesigned the 300 Series to be a more user friendly dump station. Features like gas springs allow clients to effortlessly open the top cover. A solar powered fan is mounted on top of the cover to prevent unwanted odors from discouraging use. Keco has also installed a fresh water hose to allow clients to rinse out portable toilets and the inside of the "Kleen-A-Pottee." The "Kleen-A-Pottee" can also be equipped with an autorinse option that would insure the interior be clean every time.



Specifications

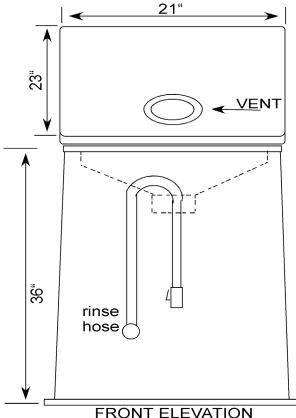
Kleen-A-Pottee

Design Considerations

- Designed to empty portable holding tanks or toilets.
- Heavy Duty Fiberglass with UV stabilizers or Stainless Steel
- Funnel Shaped Basin
- Extra Wide Rim around Basin
- Solar Fan for odor removal
- Rinse down hose with thumb activated nozzle
- Standard water hose connection
- Stainless steel hinge for lid
- Stainless Steel Lid Handle
- · Gas springs to assist opening lid
- 3" Female threaded fitting in basin for discharge
- 316 Stainless steel hardware
- · Operating instructions decal
- Optional Stainless Steel
- 300G Gravity Drain requires P Trap in base of unit. Connects to gravity fed sewer connection
- 300P Plumbed includes PVC fittings on the rear of unit including check and ball valve to connect to Suction hose of Pump-Out station
- ➤ **300D** Discharge Pump and collection basin under fiberglass enclosure. Float activates automatic discharge.

 **See pump curve.
- 300V Vacuum system connects to unit in the base.

Dimensions



Lid show in "open" position

Materials

- Reinforced fiberglass body and interior with UV stabilizers.
- 300 Grade hardware including rivets, hinge and handle.
- Stainless Steel (304-316L)

Model	Electricity required	Appx. Weight
300G	N	125 lbs
300P	N	135 lbs
300D	Y	240 lbs
300V	Y	155 lbs

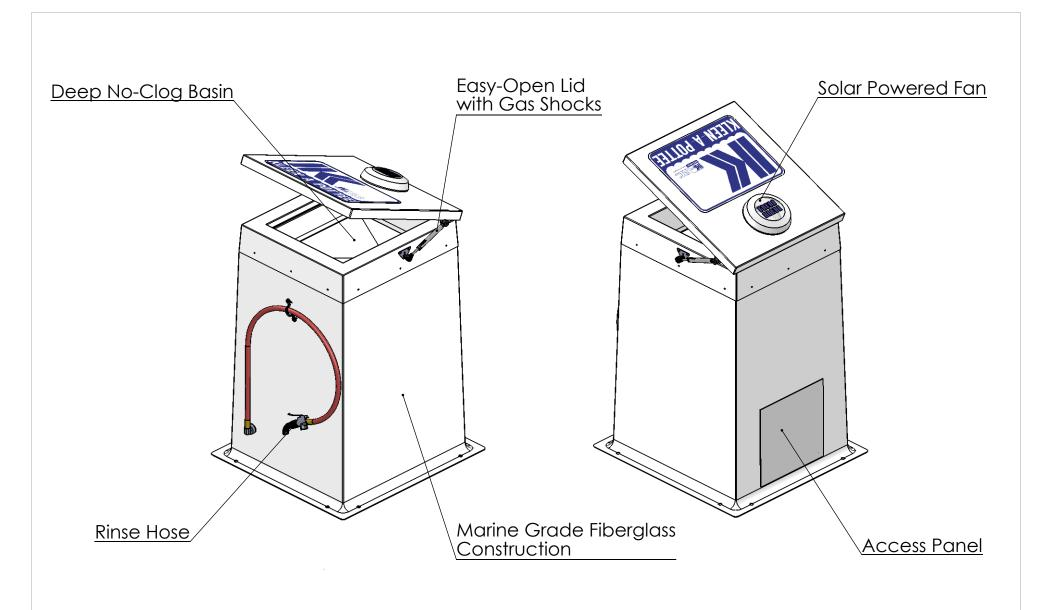
The compatibility and/or application information is presented as a guide only. Other system factors may effect this information. Proper installation and selection of equipment, components, operation and maintenance are not the responsibility of KECO.

Fiberglass KLEEN-A-POTTEE



NOTES:	THE INFORMATION CONTAINED IN THIS DRAWING IS THE SOLE PROPERTY OF KECO PUMP AND EQUIPMENT. ANY REPRODUCTION IN PART OR AS A WHOLE WITHOUT THE WRITTEN PERMISSION OF	UNLESS OTHERWISE SPECIFIED: DIMENSIONS ARE IN INCHES TOLERANCES: FRACTIONAL ± 1/32 ONE PLACE DECIMAL ± .03 TWO PLACE DECIMAL ± .03 THREE PLACE DECIMAL ± .020 ANGULAR ± .5°	DRAWN REVISION #	AWS PREVIOUS CURRENT 1.0 1.0	ECO	KECO PUMP AN WWW.PUMPA	
			DATE: 9/1/2015		PART NUMBER - TITLE		
			COMMENTS:		KAP300 - Fiberglass KLEEN-A-POTTEE		
		MATERIAL			DIMENSION: INCHES / (XX) MM		
					SCALE: 1:9		SHEET 1 OF 3

4 3 2



DRAWN 4005 KECO PUMP AND EQUIPMENT NOTES: PROPRIETARY AND CONFIDENTIAL UNLESS OTHERWISE SPECIFIED: PREVIOUS | CURRENT ECO REVISION # WWW.PUMPAHEAD.COM DIMENSIONS ARE IN INCHES THE INFORMATION CONTAINED **TOLERANCES:** IN THIS DRAWING IS THE SOLE DATE: 9/1/2015 PART NUMBER - TITLE FRACTIONAL ± 1/32 PROPERTY OF KECO PUMP AND ONE PLACE DECIMAL ±.1 COMMENTS: EQUIPMENT. ANY KAP300 - Fiberglass KLEEN-A-POTTEE TWO PLACE DECIMAL ± .03 REPRODUCTION IN PART OR AS THREE PLACE DECIMAL ± .020 A WHOLE WITHOUT THE ANGULAR ±.5° WRITTEN PERMISSION OF DIMENSION: INCHES / (XX) MM KECO PUMP AND EQUIPMENT IS MATERIAL PROHIBITED. SCALE: 1:13 SHEET 2 OF 3

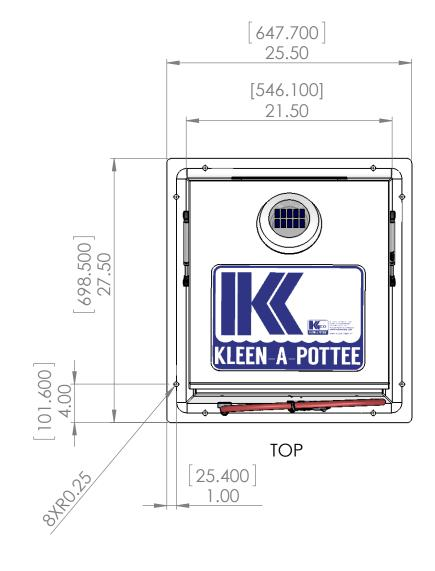
4

3

2

1





NOTES:

MAX HEIGHT WITH LID FULLY EXTENDED: 60"

PROPRIETARY AND CONFIDENTIAL

THE INFORMATION CONTAINED IN THIS DRAWING IS THE SOLE PROPERTY OF KECO PUMP AND EQUIPMENT. ANY REPRODUCTION IN PART OR AS A WHOLE WITHOUT THE WRITTEN PERMISSION OF KECO PUMP AND EQUIPMENT IS MATERIAL PROHIBITED.

UNLESS OTHERWISE SPECIFIED:

DIMENSIONS ARE IN INCHES **TOLERANCES:** FRACTIONAL ± 1/32 ONE PLACE DECIMAL ±.1 TWO PLACE DECIMAL ± .03 THREE PLACE DECIMAL ± .020 ANGULAR ±.5°

	DRAWN	At PREVIOUS	WS CURRENT		KECO PUMP AND EQUIPMENT WWW.PUMPAHEAD.COM		
•	REVISION #	1.0	1.0	ECO			
DATE: 9/1/2015 COMMENTS:				PART NUMBER - TITLE			
				KAP300 - Fiberglass KLEEN-A-POTTEE			
				DIMENSION: INCHES / (XX) MM			
				SCALE: 1:10		SHEET 3 OF 3	

5

3

2

AWS